

Gas Nitriding using a ZeroFlow[®] method



www.secowarwick.com





Gas nitriding using a ZeroFlow® method

SECO/WARWICK in cooperation with Professor Leszek Małdziński from the Institute of Work Machines and Vehicles of the Technical University in Poznan has developed a new method of controlled gas nitriding an nitrocarburizing - ZeroFlow[®]. In the gas nitriding methods, used so far, the process based upon the adjusted double-component atmospheres NH₃ + NH₃ dissociated and NH₃ + N₂ is used.

"Even though nitriding of steel can be considered a by-product of the dissociation of ammonia, there is no need to dissociate more ammonia than absolutely necessary. Zero flow nitriding is the first gaseous process that economizes the use of resources without compromising the added value to your product. It allows a targeted treatment of your components, independent on whether you do or do not want a compound layer. Zero flow nitriding gives you larger flexibility, better control and lower cost of your nitriding process."

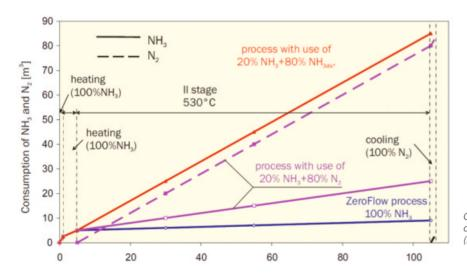
Professor Marcel A.J. Somers, Technical University Denmark

arcel A Somers

The ZeroFlow[®] method, developed by us, is based upon performing the nitriding process with use of only a single-component atmosphere – raw ammonia (NH₃). The adjustment of nitriding atmosphere chemical composition, and therefore the control of nitriding potential Np, is performed only by temporary stop and reactivation of NH feeding into the furnace. The amount of NH₃ fed into the retort is adjusted and controlled with use of a gas analyzer (NH₃ or H₂). Experimental research has shown that the ZeroFlow[®] method is characterized by much lower consumption and emission of gases, requires a simpler control system and allows for forming the layer phase structure with the same precision as in processes with double-component atmospheres.

Advantages of nitriding using a ZeroFlow® method

- Minimum consumption of operational gases; only raw ammonia
- Simplified gas system
- Safety
- Optional process of nitrocarburizing and postoxidation and sulfonitriding
- High accuracy of forming the nitrided layer due to precise control and equilibrium character of the process
- The process is fully controlled by feeding only ammonia, along with the flow stops ZeroFlow®
- The lowest consumption of the flushing gases due to the vacuum emptying of the retort
- Quick and precise atmosphere analysis on-line in the closed system, no sampling installations required
- Low investment costs
- Low operational costs
- Totally alternative solution to traditional methods of gas nitriding of steel



Consumption of NH3 and N2 in processes with use of double-component atmospheres (NH3 + NH3 diss. and NH3 + N2) and ZeroFlow[®]

Nitriding of inlet sleeves with the pushing piston,

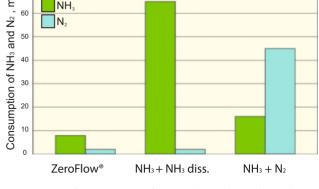


Examples of parts nitrided with use of ZeroFlow® method

Nitriding of plates for casting glass bulbs for lamps

used in molds for aluminium pressure die casting



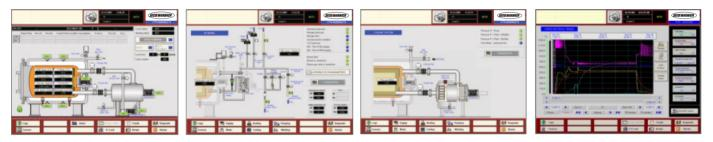


3

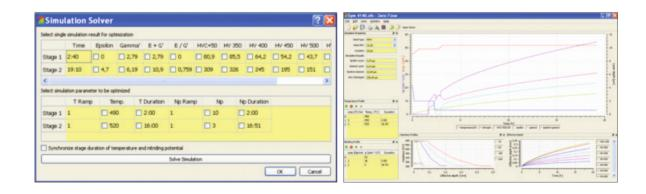


Control system properties

- All executive and measurement elements are reflected in the control system (PLC, SCADA), allowing for fully automatic diagnostics and localization of any machine operation anomalies
- Possibility of recording unlimited number of recipes, created by the process engineer
- All process data, presented as diagrams on the screen may be stored on the external hard disk or CD
- Possibility of exporting the historical and alarm data out of the system for further analysis (e.g. to .csv files)
- Logging of the most important historical data in files and/or any data base of the customer
- System of reporting the charges with a list of parameters and detail processing history
- UPS system, assuring proper system work, safety of operation and production technology
- Possibility of continuing the process after an interruption, resulting from e.g. power supply failure
- Specialized software, installed in the industrial computer (IPC), allows for remote monitoring and control of the furnace operation, optionally also through GSM network
- Set of service parameters, allowing for the device configuration from the visualization system level
- Work time counters for the executive elements possibility of planning the periodic inspections
- Optional balancing of media: gases / water / energy / heat (range: total, process, user) with the supply source level control (tank level + alarms, tank filling)



- Optionally the control system may be equipped with software for reporting and advanced analysis of the historical data with use of prepared Word and Excel templates
- A wide offering of SECO/WARWICK solutions for gas nitriding includes modern tools that assist process designing An extended simulator of layer increase enables off-line programming and verification of accepted recipes
- Setting basic values of nitriding control parameters, namely temperature, nitrogen potential, as well as time enables to
 controlSetting basic values of nitriding control parameters, namely temperature, nitrogen potential, as well as time
 - enables to control effects obtained in case of different steels that are available in program database.



- The program as a result of simulation provides information on the obtained phase structure, surface hardness, hardness layout and effective depth according to defined criteria. At present we work on next versions that will enable to program desired results, where the simulator will be responsible for determination of parameters that will ensure those results
 As an element of SECO/WARWICK furnaces control systems, the simulator will transmit a recipe directly to the furnace's
- controller to enable process start-up

Frequently asked questions

Does nitriding with the use of ZeroFlow method obtain the same results as other nitriding methods.

Definitely yes. It is the nitriding method, based upon continuous adjustment of the nitriding potential, which assures obtaining proper structure of nitrided layers and the same results as in other nitriding methods. It has been confirmed in many industrial applications.

Does use of ZeroFlow[®] method allow for nitriding without creating the white layer of nitrides?

Definitely yes. That method, through proper adjustment of the nitriding potential allows for nitriding without creating the white layer. In many cases it has its use and allows for reduction of costs, connected with the finishing.

Is it possible to adapt your currently used furnaces with the ZeroFlow[®] nitriding method?

Definitely yes. In many nitriding furnaces there is no proper atmosphere adjustment. The gas system will be simplified, and ZeroFlow® method does not require using materials with high content of chromium and nickel on the internal equipment elements. It allows for reduction of costs of nitriding furnaces modernization and improving the nitrided layers quality.

What practical benefits are offered by ZeroFlow[®] method in relation to other methods?

- Reduction of ammonia and nitrogen consumption by several times in relation to the double-gas nitriding (ammonia + nitrogen or ammonia + NH₃ diss.) significantly influences on the reduction of the furnaceoperational costs
- Simple and automatic nitriding atmosphere adjustment by periodical addition of raw NH³
- Simple operation and simplified gas system. No need of installing additional mass valve for nitrogen or dissociated ammonia, and in most cases no need of using the ammonia dissociator
- Creation of lower amounts of nitriding atmosphere allows
 for using a smaller atmosphere burner, which reduces the burner price and emission of harmful gases in to the atmosphere. It is environment-friendly nitriding and meets most urban requirements







The nitriding technology with ZeroFlow[®] method is based upon many years of research/trials and tests, documented and published in prestigious magazines about thermal processing.

They have been created by the eminent professionals from the science world and employees of SECO/WARWICK

For more information, results and documentation: www.secowarwick.com



 A state of the sta	I have a susception of an index.
experient di sectori party mente dei di sectori dei pro- sente dei sectori participatione dei sectori dei pro- sente dei dei sectori di sectori dei dei dei dei sec- tori di di sectori di sectori dei dei sectori di sectori e dei dei sectori di sectori di sectori di sectori di di sectori di sectori di sectori di sectori di sectori di sectori di sectori di sectori di sectori di sectori di sectori di sectori di sectori di sectori di sectori di di sectori di sectori di sectori di sectori di sectori di di sectori di s	compares to the τ -module distribution of parts in the second structure of

Furnaces for gas nitriding

We use two basic types of furnaces for realization of adjusted gas nitriding: with the horizontal retort – type HRN and with the vertical retort (pit) – type VRN. The useful dimensions of the furnace chamber, load capacity and types of processes, which may be realized in the devices are adapted to the customers needs and requirements. In standard they are designed for the adjusted gas nitriding with use of ZeroFlow[®] method, but may be also used for other processes: nitrocarburizing, oxidation after nitriding and sulfonitriding, tempering and annealing in the nitrogen.

Modern, economical, ecological and simple in use! Why? Due to use of important systems and features:



- Special sealing system of cover and retort (as in the vacuum furnaces)
- Vacuum system of removing air and remaining nitriding atmosphere from the retort
- Use of simple and adjusted gas nitriding with ZeroFlow® method by adjusting the nitriding potential (Np), measuring the hydrogen content (% H) in the atmosphere, and by adding a small amount of raw ammonia
- System of accelerated charge cooling after nitriding
- Computer system of continuous adjustment and monitoring of the process parameters with the supervisory system
- The physically lowest possible ammonia consumption due to the periodic only ammonia dosage. It is used in the
- beginning of nitriding to create the nitriding atmosphere, and later to adjust the nitriding potential N_P Low nitrogen consumption, which is used only for the auxiliary operations: flushing of nitriding atmosphere and
- maintaining the overpressure during the charge cooling Simple system of utilization of process gases from the furnace, consisting of a small atmosphere burner

Save your time, save your money, let ZeroFlow[®] improve your nitriding

Join our customers



The reference list is available on demand. The reference list covers not only ZeroFlowfurnaces. Please contact us: phone no. 814 332-8400, www.secowarwick.com

(SECO/WARWICK

SECO/WARWICK Group

POLAND SECO/WARWICK S.A. Sobieskiego 8 66-200 Świebodzin, Poland tel. +48 68 3820 500 fax +48 68 3820 555 info@secowarwick.com.pl www.secowarwick.com

CHINA

SECO/WARWICK RETECH Thermal Equipment Manufacturing (Tianjin) Co., Ltd. 7B Second Xeda Road Tianjin, China 300385 tel. +86 22 238 28 300 fax +86 22 238 28 305 d.rabenda@secowarwick.com.pl www.swretech.com.cn

POLAND SECO/WARWICK Europe Sp. z o.o. Świerczewskiego 76 66-200 Świebodzin, Poland tel. +48 68 3819 800 fax +48 68 3819 805 europe@secowarwick.com.pl www.secowarwick.com

INDIA SECO WARWICK Allied Pvt. Ltd. 5th Floor, Amfotech It Park Road No. 8, Wagle Estate Thane (W) - 400 604, India tel. +91 22 6730 1400 fax +91 22 6730 1488 swa-info@secowarwick.com www.secowarwick.com

USA

SECO/WARWICK Corp. P.O. Box 908 Meadville, PA 16335-6908, USA tel. +1 814 332 8400 fax +1 814 724 1407 info@secowarwick.com www.secowarwick.com

BRAZIL SECO/WARWICK do Brasil Industria de Fornos Ltda. Parque Industrial II Jundiai, SP - Brasil CEP: 13213-170 tel. +55 (11) 3109-5900 fax +55 11 4525-1047 engefor@engefor.com.br www.secowarwick.com

USA

RETECH SYSTEMS LLC 100 Henry Station Rd. Ukiah, CA 95482, USA tel. +1 707 462 6522 fax +1 707 462 4103 leroy.b.leland@retechsystemsllc.com service@secowarwick.com www.retechsystemsllc.com

RUSSIA SECO/WARWICK Rus Pyzhevskiy pereulok, bld 5/1, office № 400 119017 Moscow, Russia tel. +7 499 788 9721 moscow@secowarwick.com.pl www.secowarwick.com

GERMANY SECO/WARWICK Service GmbH An der Molkerei 15 D-47551 Bedburg-Hau, Germany tel. +49 (2821) 713 100 fax +49 (2821) 713 10-29 www.secowarwick.com

BELARUS SECO/WARWICK OOO Minsk Office 8 Mielnikajte str., office 26 220004 Mińsk, Belarus tel./fax: + 375 17306 23 71 secom@infonet.by www.secowarwick.com